UNITED STATES SECURITIES AND EXCHANGE COMMISSION

Washington, D.C. 20549

SCHEDULE 14A

Proxy Statement Pursuant to Section 14(a) of the Securities Exchange Act of 1934 (Amendment No.)

Filed by the Registrant \square

Filed by a Party other than the Registrant \Box

Check the appropriate box:

Preliminary Proxy Statement

Confidential, for Use of the Commission Only (as permitted by Rule 14a-6(e)(2))

Definitive Proxy Statement

Definitive Additional Materials

□ Soliciting Material under §240.14a-12

ETHAN ALLEN INTERIORS INC.

(Name of Registrant as Specified In Its Charter)

(Name of Person(s) Filing Proxy Statement, if other than the Registrant)

Payment of Filing Fee (Check the appropriate box):

☑ No fee required.□ Fee computed or

- Fee computed on table below per Exchange Act Rules 14a-6(i)(1) and 0-11.
 - (1) Title of each class of securities to which transaction applies:

(2) Aggregate number of securities to which transaction applies:

(3) Per unit price or other underlying value of transaction computed pursuant to Exchange Act Rule 0-11 (set forth the amount on which the filing fee is calculated and state how it was determined):

(4) Proposed maximum aggregate value of transaction:

(5) Total fee paid:

Fee paid previously with preliminary materials.

Check box if any part of the fee is offset as provided by Exchange Act Rule 0-11(a)(2) and identify the filing for which the offsetting fee was paid previously. Identify the previous filing by registration statement number, or the Form or Schedule and the date of its filing.

(1) Amount Previously Paid:

(2) Form, Schedule or Registration Statement No.:

(3) Filing Party:

(4) Date Filed:

ETHAN ALLEN

November 9, 2015

Ethan Allen Stockholder Presentation - Executive Summary

Iconic Brand Since 1932 with unparalleled brand recognition for quality, value, and service.

Constant Reinvention to stay relevant and stay in business.

<u>World's Leading Interior Design Company</u> with 300 Design Centers - 200 in North America – 50% new or relocated in the last ten years. 1,500 entrepreneurial in-house interior designers in North America, 50% new since 2011, bringing with them entrepreneurial backgrounds and professional interior design experience.

Customization A Major Competitive Advantage with 80% of furniture products custom made in North American workshops after receipt of orders. Positive impact on cash flow, and reduced returns.

<u>Combining Technology And Personal Service</u> with our website as a key marketing and branding medium. About 90% of our clients visit our website prior to visiting our Design Centers, and about 70% live within easy driving distance to our 200 Design Centers in North America. We have a continued focus on increasing our ecommerce sales. For fiscal 2015, online transactions were up 30% and conversion rate was up 22%.

North American Manufacturing is Repositioned To Service \$1 Billion In Sales. Consolidated from 30 to 6 manufacturing facilities in the U.S. and built two new plants in the past 6 years in Mexico and Honduras. Started construction of new 300,000 sq. ft. upholstery manufacturing plant.

Strong October Written Orders – Increase of 33.9% reflecting receipt of Phase 3 product offerings and accelerated marketing message. North American interior design network in position to write over \$1 billion in sales with major opportunity to increase further.

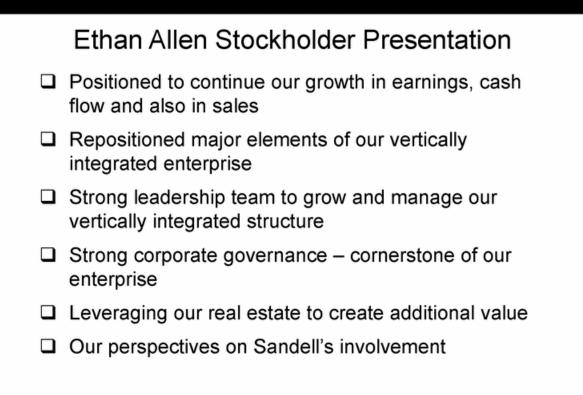
Strong Operating Performance Part Of Our History; in last quarter, last fiscal year, last 5 years, and prior periods.

Major Repositioning Of Product Offerings Completed With Phase 3 received by Design Centers in September and October with great receptivity.

Strong Corporate Governance with an experienced and engaged board. 83% of independent directors are new in the past five years. For 2014 Annual Meeting, the board received 93% of "FOR" voting support. CEO is largest stockholder and interests are fully engaged with stockholders. CEO voluntarily reduced his compensation \$533,000, \$622,656, and \$525,204 for fiscal years 2013, 2014 and 2015, respectively. New employment agreement for CEO places 70% of compensation on Company's future performance. The Company received 95% vote supporting "Say on Pay" at 2014 Annual Meeting.

Sandell Is Focused On Short-Term "Financial Engineering" with a nominee slate that has little or no experience in many key areas critical to Ethan Allen's business and has no defined path to implement its ideas.





Ethan Allen Stockholder Presentation

- Positioned to continue our growth in earnings, cash flow and also in sales
 - Company Overview & Financial Highlights
 - Industry Trends
 - □ Fiscal First Quarter Ended September 30, 2015 Results
 - October 2015 Results
 - Operating Performance Superior Results
 - Opportunity Scenarios

Company Overview

HIGHLIGHTS					
Statement of Operations Data	2015	2014	2013	2012	2011
NET SALES	\$754,600	\$746,659	\$729,083	\$729,373	\$678,960
GROSS PROFIT	\$411,163	\$406,496	\$398,349	\$390,288	\$349,460
OPERATING INCOME	\$65,934	\$69,636	\$60,437	\$49,697	\$31,933
NETINCOME	\$37,142	\$42,931	\$32,478	\$49,694	\$29,250
Per Share Data					
NET INCOME PER DILUTED SHARE	\$1.27	\$1.47	\$1.11	\$1.71	\$1.01
DILUTED WEIGHTED AVERAGE COMMON SHARES OUTSTANDING	29,182	29,276	29,239	29,109	28,966
Balance Sheet Data					
CASH AND SECURITIES (A)	\$86,390	\$135,836	\$103,563	\$104,142	\$107,819
WORKING CAPITAL	\$129,705	\$169,582	\$127,631	\$131,715	\$113,912
CURRENT RATIO	1.92 to 1	2.25 to 1	1.96 to 1	1.87 to 1	1.74 to 1
TOTAL ASSETS	\$607,308	\$654,434	\$617,285	\$644,788	\$628,325
TOTAL DEBT, INCLUDING CAPITAL LEASE OBUGATIONS	\$77,568	\$130,912	\$131,289	\$154,500	\$165,032
SHAREHOLDERS' EQUITY	\$370,258	367,215	334,150	321,668	281,687
DEBT AS % OF EQUITY	20.9%	35.6%	39.3%	48.0%	58.6%
DEBT AS % OF CAPITAL	17.3%	26.3%	28.2%	32.4%	36.9%
Cash Returned to Shareholders					
DIVIDENDS PAID	\$13,348	\$11,297	\$22,220	\$8,062	\$5,754
COST OF SHARES REPURCHASED	\$16,470	-	-	\$1,350	\$2,787
NUMBER OF SHARES REPURCHASED	645,831	-	-	79,293	204,285

(A) includes cash and cash equivalents, marketable securities, and restricted cash and investme

Ethan Allen (NYSE:ETH) is a vertically integrated, leading interior design company and a manufacturer, wholesaler, and retailer of quality home furnishings.

The Company offers complimentary interior design service to its clients and sells a full range of furniture products and decorative accessories through ethanallen.com and an international network of Design Centers.

Approximately 80% of furniture products sold by Ethan Allen are customized to match clients' unique preferences, from upholstery fabrics and trims to hand-applied gilding on select furniture styles.

Management believes it offers its client base a unique combination of professional interior design services, customizable product offerings, superior quality, and attractive price points that are unique in the industry, all to the benefit of the Company's stakeholders, suppliers, employees, and stockholders.

300 Design Centers:

145 Company-owned & 155 Licensees

1,500 Interior Designers in North America

5,000+ Interior Design Affiliates

- 8 Manufacturing Plants
- 2 National Distribution Centers
- 29 Retail Home Delivery Service Centers

Home Furnishings Industry Overview

- Home Furnishing market is a stable and growing \$200+ billion industry, expected to grow at a compounded annual growth rate 4.6% through 2021
- Key drivers include: consumers' spending and return to housing market, increasing housing churn, increasing home prices and improving jobs growth



Positioned to continue our growth in earnings, cash flow and also in sales

- Strong Balance Sheet and Sound Fiscal Controls Allowed the Company to Weather the Great Recession
- Post Great Recession-Rebuilt Operating Performance Rapidly Despite Major Rebuilding and Repositioning of Vertically Integrated Enterprise
- Managed Cash While Executing Transformational Strategies
- Resumed Share Repurchases
- Maintained and Increased Dividends
- Issued Special Dividend
- Repositioned to Increase Leverage on Balance Sheet
- Fiscal 2015 and 2016 Major Transformation Positions the Company for Accelerated Growth

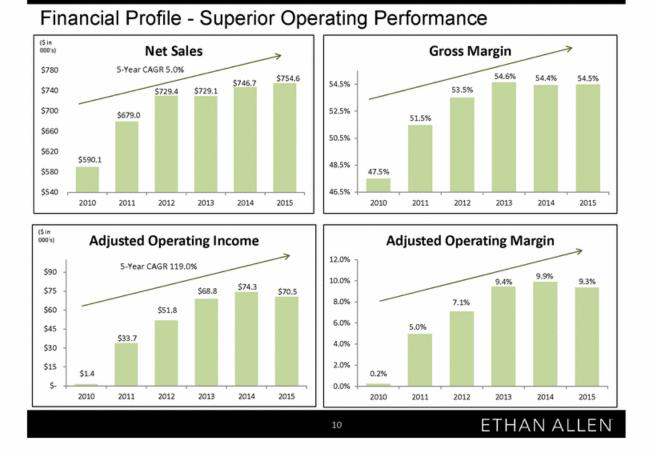
ETHAN ALLEN RESULTS FOR FY2016 FIRST QUARTER ENDED SEPTEMBER 30, 2015

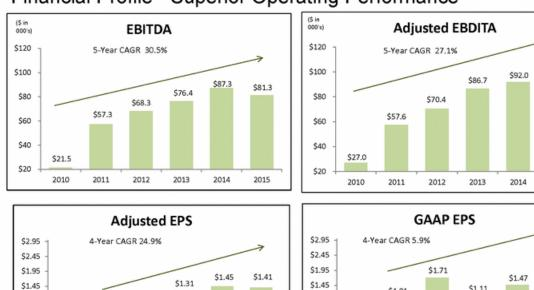
- Sales of \$190.4 million. Previous year \$190.7 million
- Total cash and securities of \$94.8 million compared to \$86.4 million at prior fiscal year end
- · Paid dividends of \$4.0 million, an increase of 38% over the prior year quarter
- Gross margin of 55.0% in both current and prior year periods
- GAAP & adjusted operating income of \$20.9 million, 11.0% of sales; Previous year GAAP operating income \$20.5 million, 10.7% of sales; adjusted operating income \$21.9 million, 11.5% of sales
- GAAP and adjusted earnings per diluted share (EPS) of \$0.46; Previous year GAAP EPS of \$0.41, adjusted EPS \$0.44
- Retail comparable written orders decrease by 9.8% and total written orders decrease by 9.3% primarily the result of timing related to the Company's marketing strategy
- EBITDA \$25.7 million, 13.5% of sales; previous year EBITDA \$25.2 million, 13.2% of sales; adjusted EBITDA \$26.6 million, 14.0% of sales

October 2015 Written Orders

- Total written orders in the Company's Retail Division for the month of October increased 33.9% and comparable written orders increased 32.3%, compared to the previous year October
- Record written orders for the month of October 2015 exceeds strong written prior year month of October and any other prior October, and on annualized basis exceeds \$1 billion in orders.
- · October written orders reflect:
 - The ability to write orders at rate in excess of \$1 billion with the strength and reach of the Ethan Allen interior design network; 1,500 in-house interior design associates operating from our 200 Design Centers in North America, of which 144 are operated by the Company
 - The strength of the Company's marketing programs; September direct mail included a strong 76-page magazine and October and November magazines were 100-pages mailed to wider demographic base
 - The strength of our website and digital marketing in getting our message out. The October monthly sales driver was our in-store only 'Start Something Beautiful' event for the last two weeks of the month and featured 30% off any single item. This extra 10% or 15% off the current sale pricing was advertised only through our website and digital email marketing, generating strong sales and traffic to the design centers

9





Financial Profile - Superior Operating Performance

\$0.94

2012

2013

2014

2015

\$0.58

2011

\$0.95

\$0.45

-\$0.05

-\$0.55

-\$1.05

-\$1.55

\$(0.15)

2010

\$0.95

\$0.45

-\$0.05

-\$0.55

-\$1.05

-\$1.55

\$(1.53)

2010

ETHAN ALLEN

2014

\$1.11

2013

\$1.01

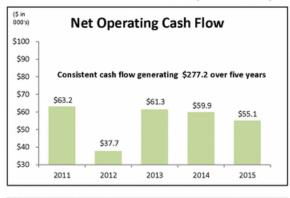
2011

2012

\$89.5

2015

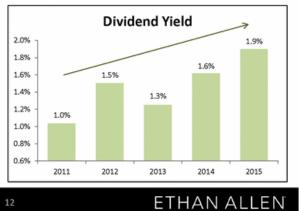
\$1.27



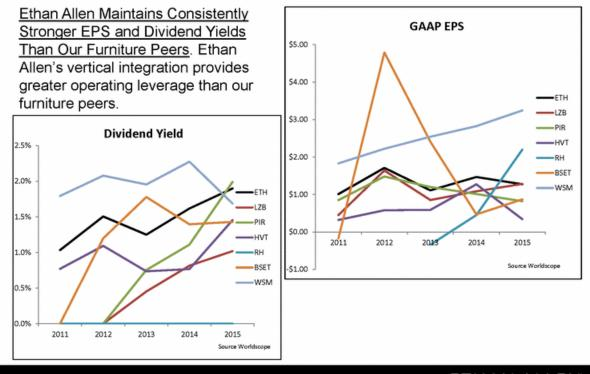








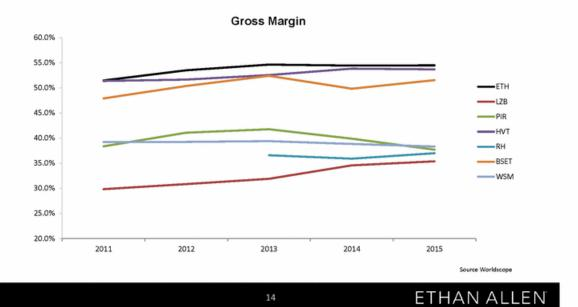
Superior Operating Performance-Post Great Recession



13

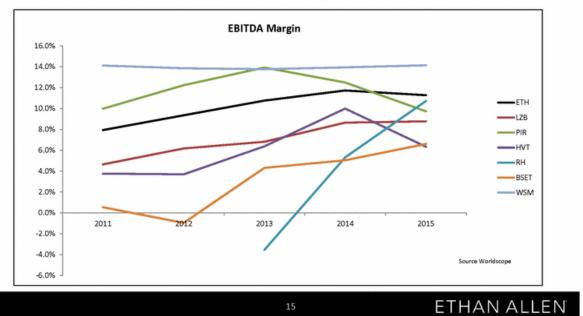
Superior Operating Performance-Post Great Recession

Ethan Allen Maintains Consistently Higher Gross Margins Than Our Furniture Peers. Ethan Allen's vertical integration, with a strong manufacturing and retail base, enables Ethan Allen to maintain consistently higher gross margins than our furniture peers.



Superior Operating Performance-Post Great Recession

Ethan Allen Maintains Consistently Higher EBITDA Margins Than Our Furniture Peers. Ethan Allen's merchandising and vertical integration structure, along with prudent financial management, enables Ethan Allen to maintain a consistently higher EBITDA margin than our furniture peers.



Opportunity for Increased Shareholder Returns

Ethan Allen's unique vertical structure provides for strong operating leverage . As revenues increase and cover a fixed overhead base, it provides accelerated operating margin and EPS growth. With \$1.1 billion in revenues, which we can generate with our existing retail footprint, we have the opportunity for a 56% gross margin, 15% operating margin and strong EPS growth.

			Opportunity Scenarios				
	"Peak" F2006	F2015	A	B	<u>c</u>	D	
Net sales	1,066.4	754.6	800	900	1,066	1,200	
Gross margin	50.7%	54.5%	55.0%	55.5%	56.0%	56.5%	
Operating expenses	394.1	340.7	354	385	437	478	
% of NS	37.0%	45.1%	44.3%	42.8%	41.0%	39.9%	
Operating income	146.9	70.5	86	114	160	200	
% of NS	13.8%	9.3%	10.7%	12.7%	15.0%	16.6%	
Net interest & other	4.6	5.6	3	3	3	3	
Pretax income	142.3	64.9	83	111	157	197	
Net income	88.3	41.2	53	70	100	125	
Diluted EPS	\$ 2.59	\$ 1.41	\$ 1.83	\$ 2.45	\$ 3.46	\$ 4.34	
Wtd avg shares	34.1	29.2	28.8	28.8	28.8	28.8	

(\$, millions except per share)

Assumptions: PY2015 reflects adjusted results, excluding one-time nonrecurring charges. Opportunity scenarios exclude one-off special adjustments and are normalized annual opportunities; quarterly results are affected by many factors including seasonality. The Opportunity Scenarios are not intended to be projections but rather hypothetical outcomes that show the sensivity of results to certain variables. Actual results will depend on external macroeconomic conditions and other factors, including future decisions by the company and the risk factors disclosed in the company's SEC films.

ETHAN ALLEN

Ethan Allen Stockholder Presentation

- Repositioned major elements of our vertically integrated enterprise
 - Path to Exceeding \$1 Billion in Sales
 - Leading Interior Design Company
 - Strengthening Interior Design Network
 - Expanded & Repositioned Retail Network
 - New Product Offerings
 - Technology & ecommerce
 - Strengthening Manufacturing & Logistics
 - Accelerating Marketing Efforts

17

The Board and Management's Growth Strategy for the Company coming out of the Great Recession – The Path to Exceeding \$1 Billion in Sales

- · Enhance competitive differentiation
 - Emphasize product customization and North American artisanship
 - Maintain our vertically integrated model versus switching to an importer and more commodity based selling model.
 - Rebuild our manufacturing Expand within North America by building new manufacturing in Mexico and Honduras - A Five-Year Task
 - Design, manufacture and launch new product programs
- Refresh and expand our product offerings to appeal to a broad customer base
 - Classic designs with a modern attitude to maintain unique product positioned at the mid to upper level of the market.
 - Appeal to a broad demographic base in terms of style and fashion
 - Expanding into additional product categories with focus on reaching children and millennials
 - Develop new merchandising programs that effectively utilize our rebuilt manufacturing capabilities

18

The Board and Management's Growth Strategy for the Company coming out of the Great Recession – The Path to Exceeding \$1 Billion in Sales

- Continue process of developing a more effective and targeted retail network
 - Renovate, relocate and add new design centers to increase traffic and enhance the projection of the brand
 - Remodel/renovate design centers to accommodate the new products
 - Reposition retail footprint from legacy locations to lifestyle centers
 - Accelerate International expansion through licensees
 - Continued strengthening of our interior design associates
- Aggressively expand and increase our marketing efforts once products and design centers are refreshed and capacity is in place to support growth
 - Increase advertising and promotions to increase traffic

ETHAN ALLEN

The Board and Management's Growth Strategy for the Company coming out of the Great Recession – The Path to Exceeding \$1 Billion in Sales

- Expand digital commerce to reach wider demographic
 - Move to new cloud platform for website
 - Update Website to serve dual purpose
 - Inspirational to drive traffic to Design Centers and our 1,500 Interior Designers
 - More effective Ecommerce platform
 - Implement on-line merchandising strategy and expand digital marketing to increase on-line business
- Strengthen financial structure
 - Stabilize and maintain tight fiscal controls during transformation
 - Utilize Company's financial strength and operating leverage to enhance shareholder returns through dividends and share repurchases

20

Leading Interior Design Company Strengthening Interior Design Network

- · Leading interior design enterprise with 1,500 interior designers in North America
- Added entrepreneurial interior designers 60% with entrepreneurial backgrounds
- Our interior designers directly interact with customers developing long-term client relationships and drive sales by leveraging the Company's marketing and product programs together with their professional interior design service
- Expanded Interior Design Affiliate Program (IDA) with over 5,000 members
- Our network of interior designers provide opportunity to substantially increase business with existing retail network currently in place



21

Strengthening Interior Design Network

- From its roots as a manufacturer of high-quality home furnishings, Ethan Allen has matched its superior craftsmanship with over 1,500 interior designers and 300 Design Centers around the world
- In the past 5 years, opened 25 company-operated stores, including 14 relocations, and 79 independently operated stores, including 23 relocations
- Internationally, in past 5 years, Ethan Allen and independent operators have opened 70 stores outside North America, primarily relocations, in China, Europe, and the Middle East



22

Expanded and Repositioned Retail Network North American Design Centers

- Relocating to Design Centers with smaller footprints, reflecting changes in consumer patterns
 - Average Design Center opened in last 3 years is ~10,000 sq. ft. vs. ~16,000 sq. ft.
- Targeting 40 new potential U.S. markets, with 7 currently under construction







52 locations

eoclassical Design



23 locations



ETHAN ALLEN

Retail

New Offerings - Competitive Differentiation

- Complimentary Design Service ٠
 - Design Centers staffed with professional _ designers, offering highly personalized, complimentary service from room planning to color selection
- Diversity of Style ٠
 - Ethan Allen draws inspiration from an array of _ cultural influences to create uniquely American furnishings in a variety of styles
- Customization
 - Commitment to client's personal style, including _ fabric and finish selection, trims and tapes, custom art, and soft goods
- Superior Craftsmanship
 - All furnishings are constructed with care, one _ design element at a time.

Ethan Allen leverages its vertically integrated platform and professional designers to create unique products and value for its clients.

ETHAN ALLEN

Unique product value



New Offerings

From Fall 2014 to Spring 2016, Ethan Allen has been refreshing about 70% of its product offerings; we have completed Phases I, II and III through Fall of 2015. About 80% of our furniture products are customizable to match our clients' unique style preferences.

Phase 1: Introduced Fall 2014

- Introduced Casual Classics
- Introduction focused on relaxed finishes and comfort with relevant products for how people live today



Phase 2: Introduced Spring/Summer 2015

- Launched Romantic Classics with unique, stand-alone, timeless pieces
- New finishes, the injection of color and great forms create more fashion looks for the home; manufacturing centered around company's U.S. workshops



ETHAN ALLEN

New Offerings

Phase 3: In-Process Fall 2015

- Romantic Classics with influences inspired by European designs
- Taking inspiration from the classics and modernizing them for today's living; continued focus on U.S. manufacturing



Phase 4: Implementing Spring 2016

- Casual Classics influenced by American designs
- Comfortable and affordable furniture and décor for relaxed lifestyles

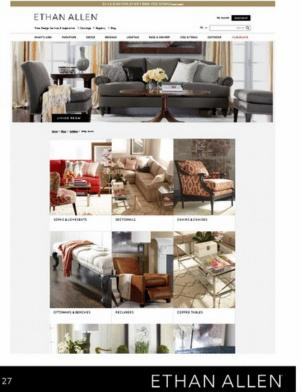


ETHAN ALLEN

Technology & Ecommerce

 A key part of our repositioning has been to add technology throughout our business to create a dynamic omni-channel environment. This includes investing in our technology infrastructure-including digital, retail, manufacturing, finance, operations, warehousing, and logistics platforms-to seamlessly link information across our vertically integrated company.





Technology & Ecommerce

Ethan Allen's Digital Strategy Objectives

- Provide a rich branding experience for the consumer while introducing them to our interior design services and expansive product offerings that reflect today's focus on fashion for the home.
- Drive traffic to our expansive brick-and-mortar network.
 - With 200+ Design Centers in North America, about 70% of our target demographic is within easy driving distance of an Ethan Allen Design Center.
 - Clients who come into a Design Center and experience our personal design service result in higher average tickets, lower returns and more repeat sales.
 - 90% of clients who visit Design Centers have been on our website.
- Increasing ecommerce sales through our website redesign.
 - Targeting both new and younger demographics, with a "buy it now" attitude, we have made the website easy to shop.
 - We have streamlined the online custom offerings to make the buying process quick and easy and added more in-stock items.
 - This creates an opportunity for incremental online sales that do not cannibalize the brick-and-mortar interior design service generated sales.
 - With the improvements being made we are seeing positive increases in KPI's over the prior year. FY2015 transactions were up 30% and conversion rate was up 22%.







Strengthened Vertically Integrated Structure From Design through Delivery

Manufacturing & Sourcing

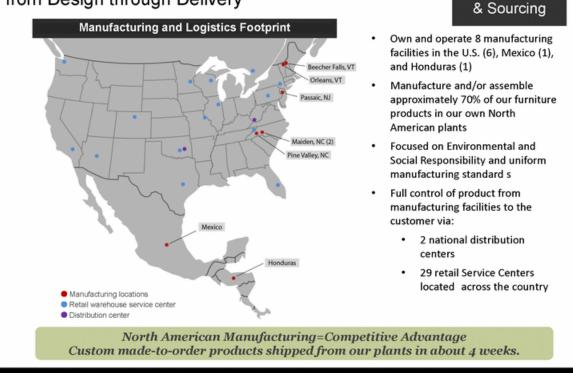
Case Goods Manufacturing - Upholstery Manufacturing - Accents Manufacturing Offshore Sourcing - Logistics

- · 70% of furniture products are manufactured by Ethan Allen
- 80% of our furniture products are custom made-to-order and can be delivered to the customer within 4-6 weeks
- 20% of furniture products are available for immediate delivery and additional in-stock products being added for expanding ecommerce channel
- Our competitors primarily operate a commodity-oriented, high-inventory offshore import model
- · The Company exports North American manufactured products to our Chinese retail outlets

In the midst of the Great Recession, when many furniture manufacturers went bankrupt, closed their American manufacturing or ramped up importing standardized product from offshore, the Company made the strategic decision to maintain our differentiated North American vertically integrated, customized competitive model. Our operating structure means we can offer our clients customized products, while maintaining relatively low inventories and average shipment time from our plants of approximately 4 weeks.

29

Strengthened Vertically Integrated Structure from Design through Delivery



30

ETHAN ALLEN

Manufacturing

Quality Craftsmanship: A Cornerstone of the Brand

Manufacturing & Sourcing

- · Much of our furniture is built by hand, one piece at a time, in our own North American workshops
- · Most frames are hand-assembled and stitching is guided by hand
- · We select international partners as committed to quality as we are
- · All case goods frames are made with premium lumber and veneers
- Best-in-class construction techniques, including mortise and tenon joinery and four-corner glued dovetail joinery on drawers



31

Accelerating Marketing Efforts

In 2015, with our new merchandise now in place, Ethan Allen has been accelerating its marketing efforts


- Launched Muses, a 328-page Coffee Table Book
- Sent Out About 30 Million Direct Mail Marketing Magazines
- · Expanded Digital and Television Campaigns
- Social Media/Grassroots Marketing
- Design Center Projection




32

Accelerating Marketing Efforts

Direct Mail - Fall Issue, September 76 pages



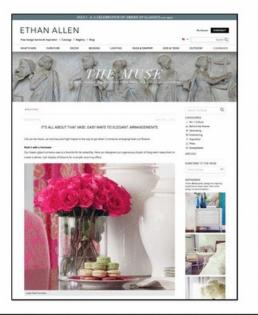
Direct Mail - Fall Issue, October 100 pages



33

Accelerating Marketing Efforts

<u>Social Media Focus -</u> The Muse blog, Facebook, Pinterest, Houzz, Twitter, Instagram, Google+, and YouTube



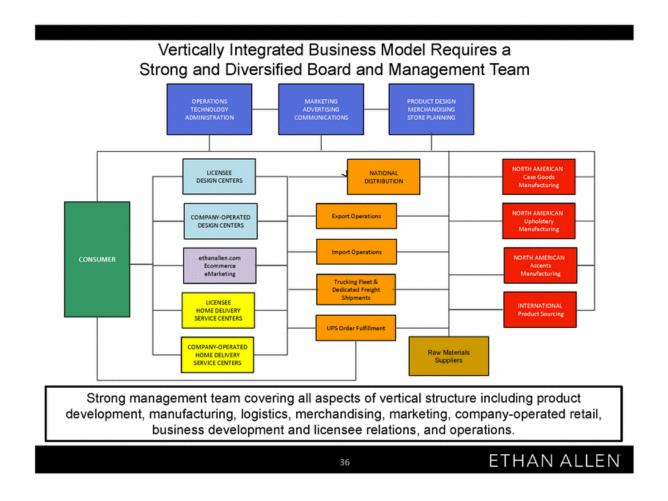


34

Ethan Allen Investor Presentation

- Strong leadership team to grow and manage our vertical integrated structure
 - Managing a Vertically Integrated Structure
 - Seasoned Senior Leadership Team

ETHAN ALLEN



Strong Management Team Led by Veteran CEO

The Company's management team is comprised of individuals with vast industry knowledge and a proven track record, critical in a vertically integrated enterprise. The Company is led by Farooq Kathwari, Chairman, President and CEO who is surrounded by a cadre of experienced consumer, manufacturing, logistics, and retail industry veterans. The average industry experience of all our management is approximately 15 years, and it's about 25 years for our Vice Presidents.

Pamela Bemus	David R. Burton	Don Garrett	Craig Stout
Vice President, Retail	Vice President, Retail	Vice President, Case Goods	Vice President, Case Goods
Division (19 years)	Division (11 years)	Manufacturing (40 years)	Merchandising (41 years)
John S. Bedford II	Bridget DePasquale	Daniel M. Grow	Clifford Thorn
Vice President, Corporate	Vice President, Marketing	Sr. Vice President, Business	Vice President, Upholstery
Controller (7 years)	Services (17 years)	Development (6 years)	Manufacturing (41 years)
Cynthia Bero Vice President, Retail Division (23 years)	John Durkott Vice President, Retail Division (2 years + 31 years as Ethan Allen licensee)	Eric D. Koster Vice President, General Counsel and Secretary (2 years)	Robin van Puyenbroeck Vice President, Business Development (1 year)
Kathy Bliss Vice President, Retail Division (14 years) (Years = Years of Service)	Amy Franks Vice President, Retail Division (18 years)	Tracy Paccione Vice President, Merchandising (18 years)	Corey Whitely Executive Vice President, Administration, Chief Financial Officer & Treasurer (27 years)

37

Strong Management Bench Strength Throughout Our Vertical Enterprise

Brand	Manufacturing & Sourcing	Retail	Administration
Merchandising Design Advertising Communication	Company manufactures 70% of products Products are custom made	Retail division Independent network International	Finance Technology Human resources
Digital	Case goods manufacturing		3
	Upholstery manufacturing Accents manufacturing		
	Offshore Logistics	the second se	that we are not just a seller; so a make:

38

Ethan Allen Investor Presentation

- Strong corporate governance cornerstone of our enterprise
 - History of providing shareholder return
 - Dividends
 - Share Repurchases
 - Valuation Metrics
 - Total Shareholder Return Comparisons
 - Good Governance Practices
 - Executive Compensation Initiatives
 - Experienced and engaged board

39

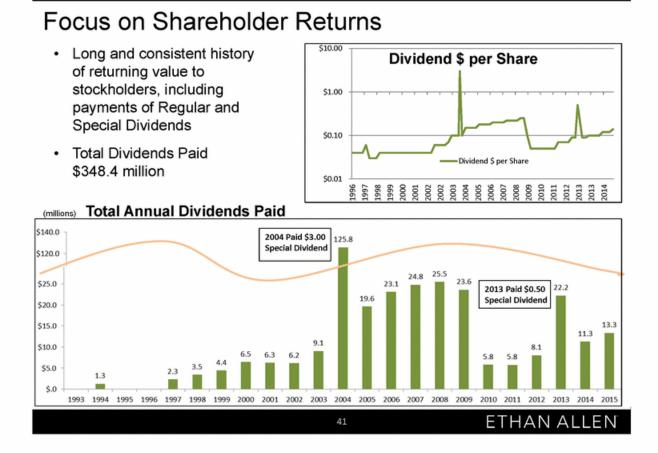
Focus on Shareholder Returns

<u>Ethan Allen Capital Return Strategies</u>-In the past 5 fiscal years, Ethan Allen has used internally generated cash to repurchase shares (\$20.6m), pay dividends (\$60.7m), make store acquisitions and support capital expenditures (\$96.3m), and make substantial debt repayments (\$210.4m). Ethan Allen has a long and consistent record of applying excess cash flow to provide common stock dividends, special dividends, and capital returns:



(millions)	 Last 5 cal Years		Since Going Public
Capital expenditures	\$ 96.3	\$	740.2
Debt repaid	\$ 210.4	\$	390.9
	\$ 388.0	\$	2,028.6

40

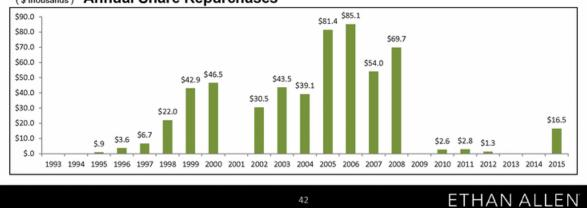


Focus on Shareholder Returns

- Long and consistent history of returning value to stockholders, including frequent Share Repurchases
- Total Share Repurchases
 \$549.2 million

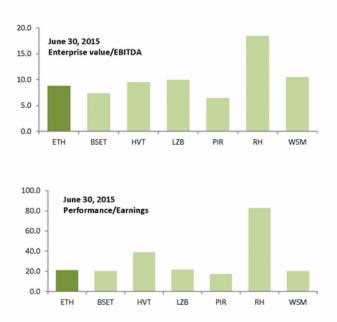
(millions)	
Total shares issued	46.7
Shares outstanding 6/30/05	34.5
Shares outstanding 6/30/15	28.4
Cumulative share repurchases	18.3
	39.2%

(\$ thousands) Annual Share Repurchases



Focus on Shareholder Returns

- Leveraging our strong operational performance to generate excess cash, which is returned to stockholders through special and ordinary dividends and stock buybacks.
- Share price valuation metrics have remained consistently on par with our furniture peers during major transformation.
- Positioned for the opportunity of trading at an expanded market premium as the transformation is completed.



EΤ

Sandell used three different peer groups in its presentation. We've used one group consistently throughout this presentation, although most peers are not vertically integrated producing 70% of what they sell. We also used a logical 'as of' date throughout; our fiscal year end 6/30/2015.

Source Worldscope

'HAN ALLEN

Shareholder Returns

Total Shareholder Return Comparisons

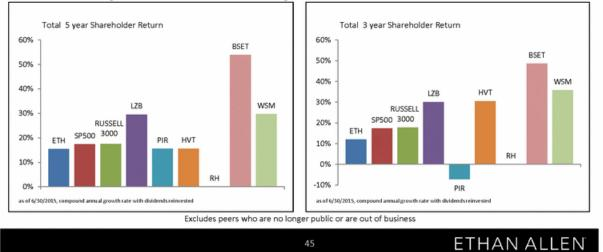
- · Strong returns with opportunity for accelerated growth.
- New debt financing provides opportunity for increased shareholder returns.
- · Returns are in-line with most peers, outliers skew peer average
- Based on 6/30/2015 stock price of \$26.34
- Since 6/30/2015 stock price has increased 12.2% to \$29.55 as of 11/06/2015



Shareholder Returns

Total Shareholder Return Comparisons

- 5-year and 3-year returns reflect strong returns during a period of major transformation of our vertical enterprise
- · 5-year returns are in-line with market and most peers, outliers skew peer average.
- Based on 6/30/2015 stock price of \$26.34
- Since 6/30/2015 stock price has increased 12.2% to \$29.55 as of 11/06/2015
- · Poised for growth with new debt financing and increased revenues



Good Corporate Governance

We Continuously Implement Best Practices in Governance

- Implemented Non-Binding Vote on Executive Compensation 2011
- Eliminated Shareholder Rights Plan (Poison Pill) 2012
- At the 2013 Annual Meeting, implemented an number of significant changes:
 - Appointed Lead Director
 - Eliminated classified board terms
 - No Cumulative Voting
 - Approved the recoupment/clawback of executive compensation in certain circumstances.
 - Imposed requirements for Board and management stock ownership and implemented no hedging/pledging policy
 - Management options cannot be repriced
 - Implemented additional restrictions on Board tenure and other Board appointments
- 5 of the Company's 6 independent directors have joined the Board since 2010
 - Dr. Schmotter joined the Board as a new member in 2010, Mr. Dooner in 2011, Mr. Carlson in 2013, and Mr. Esposito and Ms. Stacom in 2015
- At the 2015 Annual Meeting, recommending shareholders vote to eliminate the requirement that business combinations be approved by a majority of the continuing directors



Good Corporate Governance Executive Compensation Initiatives

Strong Say on Pay Support. At our 2014 Annual Meeting of Stockholders, 95% of our stockholders voted in support of "Say On Pay".

Background of 2015 Employment Agreement

- The Compensation Committee recognized that the substantial debt financing that provides capital
 returns for stockholders would subject the Company to higher financial demands and a debt
 placement process that the Compensation Committee believed would require a clear long-term
 commitment of the Chief Executive Officer. Further, due to the many associations and
 partnerships that the Company operates under with its licensees and vendors, a clear direction of
 management is necessary.
- The CEO voluntary reduced his compensation by \$533,000, \$622,656, and \$525,204 for fiscal years 2013, 2014 and 2015, respectively.

Emphasis on Performance-Based Incentives For CEO – Reflects Alignment With Stockholders and CEO's Confidence In Future Performance

- In September 2015, Ethan Allen entered into a new employment and incentive package with its Chief Executive Officer, which maintains the base salary of 2011 and provides for 70% performance-based and "at risk" incentives and long-term performance stock awards dependent on Ethan Allen achieving future adjusted operating income and adjusted operating income per share targets established by the Board.
- Ethan Allen believes that this strong compensation emphasis on future performance, to a
 meaningful degree exceeding many of its peers, demonstrates a very strong alignment with our
 long-term stockholders' and is a statement of confidence in Ethan Allen's future by our Chief
 Executive Officer.

47

Good Corporate Governance Independent and Engaged Board

Skilled, Diversified and Engaged Board. Best practices in good governance.

- Refreshed Board:
 - 83% (5 of 6) of independent directors new in past five years.
 - 50% (3 of 6) of independent directors new in past three years.
 - 33% (2 of 6) of independent directors new in past one year.
- Directors received +93% of "For" voting support at 2014 annual stockholder meeting.
- In fiscal year 2015, there was 100% attendance by each director at each of the four regularly scheduled Board of Directors meetings, five regularly scheduled Audit Committee meetings, two regularly scheduled Compensation Committee meetings, and two regularly scheduled Nominations Committee meetings.
- Independent Board. All members of our Board are independent directors, with exception of our Chairman of the Board who is also the Chief Executive Officer
- Independent Board Committees. All members of our Committees are independent directors
- Independent Executive Sessions. Required
- Committee Authority to Retain Independent Advisors. All fees and expenses paid by the Company
- Audit Committee Policies and Procedures
- Audit Committee Financial Expert. All members of Audit Committee are financial experts

Published Governance Guidelines. On our website at ethanallen.com/governance.

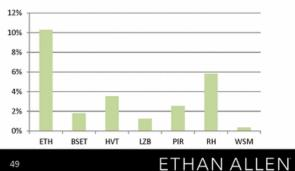
48

Farooq Kathwari Home Furnishings Industry Leader



- Chairman, President and CEO of the Company since 1988
- Has extensive experience and knowledge of the history of the Company and the furniture industry as well as extensive experience in growing and managing a business
- Possesses insight into retailing, marketing, manufacturing, and strategic planning from experience with the Company as well as his broad experience with both for-profit and not-for-profit organizations, which has given him perspectives from other industries valuable to his service to the Company

As the Company's largest stockholder, the Chairman & CEO's interests are directly aligned with stockholders' interests and is the best longterm partner for stockholders. CEO Stock Ownership: % of Outstanding Shares EXCLUDING STOCK OPTIONS



JAMES B. CARLSON LEADER IN THE LEGAL AND FINANCIAL INDUSTRIES CHAIRMAN OF THE COMPENSATION COMMITTEE AND A MEMBER OF THE AUDIT COMMITTEE

Independent Director of the Company since June 10, 2013



- Currently a partner in the law firm Mayer Brown LLP. Past Partner-in-Charge of the firm's New York Office and served as the firm's Global Practice Leader
- Adjunct Professor at the New York University School of Law and Stern School of Business teaching: Securities and Capital Markets Regulation; Derivatives and Changing Regulation; and Microfinance and Access to Finance for the Global Poor
- Mr. Carlson brings extensive knowledge of corporate and financial strategies and is a highly regarded member of the legal and business communities

CLINTON A. CLARK LEADER IN RETAIL AND CONSUMER INDUSTRIES CHAIRMAN OF THE AUDIT COMMITTEE



- Independent Director of the Company since June 30, 1989
 - Former Chairman, President and Chief Executive Officer of Long John Silver's Restaurants, Inc., Former President and Chief Executive Officer of The Children's Place, a retail children's apparel chain he founded in 1968
 - Mr. Clark's vast experience managing publicly traded companies, serving on public company boards, and his experience as an executive has provided the Company with a wealth of knowledge in strategic planning, corporate finance, compensation, and sales and marketing in consumerrelated industries

50

JOHN J. DOONER, JR. LEADER IN MARKETING AND STRATEGIC COMMUNICATIONS MEMBER OF THE COMPENSATION AND NOMINATIONS COMMITTEES



- Independent Director of the Company since January 26, 2011.
- Currently Chairman Emeritus of McCann Worldgroup, a company he formed in 1997, Former Chief Executive Officer of McCann Worldgroup, one of the world's largest marketing communications organizations
- Former Chief Executive Officer of McCann-Erickson Worldwide; Recently established The Dooner Group, a marketing communication consultancy
- Mr. Dooner's CEO level experience at top global advertising agencies gives the company strategic guidance with the direction of all marketing, advertising, and communication activities

DOMENICK J. ESPOSITO LEADER IN THE ACCOUNTING PROFESSION MEMBER OF THE AUDIT COMMITTEE



- Currently a partner of the CPA firm CohnReznick LLP serving as the National Practice and Growth Director and prior to that was their Chief Operating Officer; Former Vice Chairman of BDO; Former Chief Executive Officer of Grant Thornton
- Former Member of the NASDAQ Listing and Qualifications Committee to the Board of Directors and recently served on the NASDAQ Listing and Qualifications Panel.
- Mr. Esposito's vast experience in financial leadership positions, specifically with risk management and capital strategies, provides senior leadership and strategic skills to the Company



DR. JAMES W. SCHMOTTER LEADER IN HIGHER EDUCATION ADMINISTRATION LEAD DIRECTOR, CHAIRMAN OF NOMINATIONS COMMITTEE, MEMBER OF AUDIT COMMITTEE

Director of the Company since April 20, 2010



- Director of the Company since April 20, 2010
 - President Emeritus of Western Connecticut State University, an institution he led eleven years as president; Former Dean of Western Michigan University's Haworth College of Business and the College of Business and Economics at Lehigh University; Former Chairman of the Board of Trustees of the Graduate Management Admission Council; Founding Vice Chair of the Board of the MBA Enterprise Corps
 - His strong leadership and educational and governmental background provides key insight and experience in strategic planning and international/global issues to the Company

TARA I. STACOM LEADER IN REAL ESTATE AND FINANCIAL INDUSTRIES



- · Director of the Company since September 29, 2015
- Currently Executive Vice Chairman at Cushman & Wakefield, a worldwide commercial real estate firm; Currently serves on the Board of Trustees at Lehigh University; Currently a director of the Realty Foundation of New York and a member of the Real Estate Board of New York, serving on its Ethics Committee
- Honored with the Real Estate Board of New York's highest achievement: the 2011 Most Ingenious Deal of the Year (Henry Hart Rice Award), for the leasing of One World Trade Center
- Ms. Stacom's background provides the company with extensive knowledge of commercial real estate and finance



Ethan Allen Investor Presentation

- □ Leveraging our real estate to create additional value
 - Transitioning Owned Properties
 - Review of Capital Structure
 - Debt and Leverage History
 - Planned Capital Structure \$365 Million Credit Facilities
 - New \$250 Million Debt Financing
 - \$115 Million Revolving Credit Facility

ETHAN ALLEN

Real Estate Strategies – Transitioning Owned Properties

Retail Real Estate:

- 53 Design Centers owned after selling and repositioning 38 properties, realizing about \$67.2m in net sale proceeds
- 17 Design Centers subject to land leases
- 74 Design Centers leased from third parties
- · Current average size of 16,000 sq. ft.
- Average size of 23 new locations opened in last three years is 10,500 sq. ft. (22 leased, 1 owned)

Manufacturing and Distribution Real Estate:

- 8 manufacturing facilities and 2 national distribution centers owned after consolidating and selling 20 facilities, realizing about \$10.5m in net sale proceeds.
- Ethan Allen currently has 29 retail service centers: 3 owned, 11 leased and 3PL service providers utilized for 15.





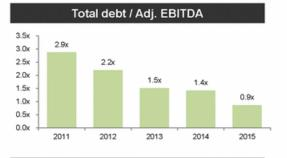
Disciplined Capital Structure and Assets Enabled Us To Survive the Great Recession, When Many of Our Competitors Did Not.

- Ethan Allen strategy of owning select real estate assets as a part of its disciplined capital strategy ensured that Ethan Allen survived the Great Recession that devastated much of the cyclical furniture industry and led to the bankruptcy and demise of several major furniture industry competitors and very severe losses for surviving competitors
- Companies and brands that filed for protection under bankruptcy laws included Furniture Brands (Broyhill, Lane, Drexel, Thomasville), Robb & Stucky, Mastercraft, RoomStore, Bombay Company, Jennifer Convertibles, Z Gallerie, and Simmons
- Other competitors such as Pier 1 (March 2009 \$0.11 per share), La-Z-Boy (March 2009 \$0.60 per share), and Bassett (March 2009 \$0.79 per share), dropped more than 90% of their market values during the Great Recession.
- While Ethan Allen was very stressed by the Great Recession, we had the assets, resources, and management to weather it and then rebuild from it.

ETHAN ALLEN

Disciplined Capital Structure







ETHAN ALLEN

Disciplined Capital Structure

Prudent Capital and Debt Management

- · Paid down \$210.4m of debt during the past 5 fiscal years
- Improved total leverage from fiscal 2010 of 9.6x to 1.0x in fiscal 2015
- Improved net leverage from fiscal 2010 of 4.9x to -0.1x in fiscal 2015:



Debt & Leverage History

Disciplined Capital Structure - Real Estate Strategies

- <u>Financial Engineering Our Real Estate Adds Large Financial Cost and Risk</u>. Sale/leaseback or REIT financial engineering is not right for Ethan Allen:
 - Artificially inflating real estate values through high lease-back rents would significantly
 restrict Ethan Allen in continuing our strategic repositioning of our retail footprint
 - Would place \$25-\$35 million of additional cash rent burden on the Company, which is in a cyclical industry, significantly eroding future profits and cash flows
 - Unlike borrowings against real estate, a lease cannot be paid off early
- <u>Capital Structure Permits Our Real Estate Strategy</u>. New proposed \$250 million debt financing leverages owned properties:
 - Utilizing owned properties as collateral permits strategic repositioning of real estate footprint
 - Financially engineered sale-leaseback type transactions would significantly restrict Ethan Allen in continuing our strategic repositioning of our retail footprint
- <u>Real Estate Asset Values and Financings</u>. Ethan Allen believes that it is monetizing its real estate for the benefit of capital returns for stockholders and for consistency with the flexibility required for our repositioning strategies. Real Estate used as collateral for debt allows debt to be repaid, and then real estate can be collateralized again for future debt issuances.

58

Review Of Capitalization Opportunity

The proposed \$250 million senior term credit facility, along with the \$115 million senior asset-based facility provides Ethan Allen with significant financial flexibility to execute its strategic plan, including providing a substantial capital return to stockholders, without imprudently leveraging Ethan Allen in a cyclical industry. Ethan Allen also expects to maintain average cash liquidity of about \$190 million, consistent with fiscal prudence as well as credit agreement requirements and rating agency expectations.

As of September 30, 2015	Amount	Adj.	Pro forma	% Cap	xAdj. EBITDA
Cash, equiv. & marketable securities ³	\$95.00		\$95.00		
\$115mm RC due 2019	40	-40		-%	-)
\$35mm TL A due 2019	34.4	-34.4	-	-%	-;
New \$250mm long-term debt		250	250	24.38%	2.79
Capital leases & other debt	2.3		2.3	0.22%	0.03
Total debt	\$76.70		\$252.30	24.60%	2.82
Adj. leverage (3.0x) ¹	\$161.65		\$337.25		2.86
Net leverage	(\$18.30)		\$157.30		1.76
Market equity as of 10/30/15 ²	\$773.14		\$773.14	75.40%	8.64
Total capitalization	\$873.50		\$1,025.44	100.00%	11.46
Enterprise value	\$778.50		\$930.44		10.40
Adj. EBITDA	\$89.50		\$89.50		

59

¹ Defined as (total debt + 3.0x rent expense) / Adj. EBITDAR; rent expense of \$28.3mm per FY 2015 10-K ² Based on share price of \$27.21 and 28.4mm shares outstanding ³ As of September 30, 2015

Positive Views From Analysts of Strategy & Performance

"We believe **management has done an excellent job with the new product designs**, which are still classic yet have a modern flair." "We believe it will be a bumpy road for the next several quarters and that **FY/17 will likely be the turning point for the company**." -Barrington Research, September 17, 2015

"We still believe that after completing phase three of its new product launch, **Ethan Allen will be better positioned to grow in CY 2016 and beyond.** Our constructive thesis is underpinned by Ethan Allen's vertically-integrated operating model and leading in-home interior design capabilities." - Raymond James, October 20, 2015

"Investments will create near-term margin headwinds for a couple more quarters but we see a brighter future ahead." – Dougherty & Company, January 29, 2015

"Preparing to Phase out of Transition; we believe the Next Classics transition is on track and an important part of the strength cited in the month of June, we believe the transition impact could last another six months" - Nomura, July 28, 2015

"Although transition-associated margin headwinds will persist a bit longer, we are confident that after completing phase 3 of its new product launch (October/November 2015), Ethan Allen will be well positioned for long-term growth. So, our positive investment thesis remains, underpinned by Ethan Allen's vertically-integrated operating model and its leading in-home interior design capabilities. Even with near-term choppy results, ETH's current valuation offers a compelling risk/reward scenario, in our view." – Raymond James, July 29, 2015

60



Our perspectives on Sandell involvement

ETHAN ALLEN

Sandell

Proxy Contest Observations

Ethan Allen has been Engaged with Sandell, with over 23 Interactions.

Ethan Allen Has Maintained Communication with Sandell. Ethan Allen invited Sandell to attend our annual investor conference, which they choose not to attend. Ethan Allen advised Sandell of the Board's plans to appoint a leading retail or e-commerce executive to the Board of Directors. The Company offered to hold scheduled periodic business sessions with them–and invite other major stockholders–to explore important topics of direction for Ethan Allen.

<u>Sandell Does Not Demonstrate Understanding of our Business Model.</u> Prior to our first meeting, Sandell had never visited one of our Design Centers or manufacturing plants to understand our facilities or their locale. They do not understand our vertically integrated business model nor our competitive model.

<u>Concede Or "We'll take over the Company</u>" Ethan Allen was given ultimatum to concede to Sandell despite their offering board nominees who would not provide additional value – they did not have manufacturing experience, marketing experience, or operating experience. Their entire focus was that we either sell the Company or that Mr. Kathwari take it private with Sandell as a partner.

Sandell has presented no credible plan or analysis to create value for all stockholders.

62

Company has Skilled & Relevant Board. Sandell Nominees are not additive and do not have the critical experience in key areas.

	Furniture Industry			Experience managing a vertically integrated	Operating	Retail	E-Commerce		Real Estate	
Ethan Allen Board Nominees	Experience	Experience	Experience	business	Experience	Experience	Experience	Experience	Experience	Expertise
M. Farooq Kathwari	Yes	Yes	Yes	Yes	Yes	Yes	Yes	Yes	Yes	Yes
James B Carlson		Yes	Yes					Yes		
Clinton A. Clark	Yes	Yes	Yes	Yes	Yes	Yes		Yes	Yes	Yes
John J. Dooner, Jr.,		Yes	Yes	Yes	Yes		Yes	Yes		Yes
Domenick J. Esposito		Yes			Yes			Yes		
James W. Schmotter		Yes	Yes		Yes			Yes		Yes
Tara I. Stacom		Yes			Yes			Yes	Yes	Yes
Sandell Board Nominees										
Edward Glickman			Yes		Yes			Yes	Yes	
Kathy Herbert			Yes		Yes	Yes				
Richard Mansouri								Yes		
Annelise Osborne								Yes	Yes	
Ken Pilot	Yes	Yes			Yes	Yes		Yes		Yes
Alex Wolf			Yes					Yes		

ETHAN ALLEN

Setting the Record Straight

Sandell Claim	Fact
"We run it like a private company"	 Sandell suggested that Mr. Kathwari take the Company private so he would not to have to deal with Wall Street analysts, and if he did so, that Sandell would like to be a partner with him. Mr. Kathwari stated in reply "we run it like a private company, with long-term strategy and with managing expenses and inventories to generate a healthy cash flow"
 (conclusion on page 59 of Sandell's 11/2015 presentation) Ethan Allen has: Un-paralleled brand name recognition Robust free cash flow from operations Minimal core capital spending requirements "Clean" balance sheet Significant "hidden" value associated with real estate providing further financing ability 	 We agree, but do call out that this premier positioning did not come about by chance. Our premier positioning is because of the strategies set by the current Board and current management and the effective execution of those strategies by a seasoned leadership team
	64 ETHAN ALLEN

Setting the Record Straight

Sandell Claim	Fact	
Ethan Allen should monetize its real estate through a sale- leaseback or other alternatives and	•	Ethan Allen has effectively managed its real estate assets. Realized \$67.2 million in net sale proceeds by selling 38 properties
return the proceeds to stockholders	·	The Company needs to maintain flexibility to manage its assets, a sale-leaseback of the Company's real estate reduces that flexibility
	•	The proposed \$250 million debt facility will be collateralized by real estate assets
The Company's stock price performance has lagged behind its peer group	•	The Company's stock price has traded in line with its peers and the Russell 3000 index the past five years, including the past 12 months.
	•	On a multiple basis, Ethan Allen currently trades in line with its peers
	•	The company expects to trade at a premium based on its leading operational performance as the increased revenue results from its current repositioning efforts are realized
Farooq Kathwari is an "Imperial CEO"	•	The Company has six independent directors and five of the six have joined the Board in the past five years
	•	There is a Lead Director in place
	•	CEO is a hands-on CEO of a vertically integrated operating company.
	·	Mr. Kathwari is the Company's largest stockholder and his interests and compensation are completely aligned with all stockholders
		65 ETHAN ALLEN

Setting the Record Straight

Sandell Claim	Fact	
The Company has poor	•	No classified Board terms
Corporate Governance Policies	•	Independent Committees of the Board with established policies
	•	No Stockholders Rights Plan
	•	No cumulative voting
	•	Board and management stock ownership requirements with holding periods and trade restrictions
	•	Recommending vote to eliminate requirement that Business Combinations be approved by majority of Continuing Directors at the 2015 Annual Stockholder Meeting
Mr. Kathwari's compensation is not aligned with performance	•	"Say on Pay" received 95% support at 2014 annual meeting
not alighed with performance	·	Recently approved 2015 Compensation package includes performance-based incentives with about 70% of total compensation "at risk"
	·	2015 Agreement includes no increase in targeted total compensation, maintains the base salary of 2011
	•	Long-term incentives are tied to achieving future adjusted operating income targets
	•	Long-term compensation plan with Mr. Kathwari is important to: employee relations; maintaining continuity during the current repositioning; entering the debt market; and for proper alignment with stockholder interests
		66 ETHAN ALLEN

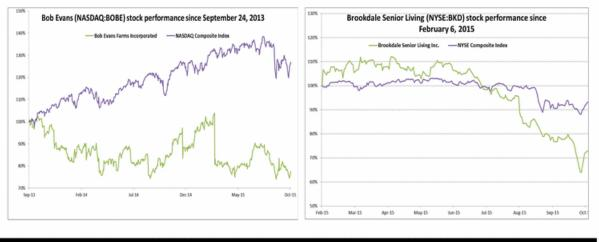
Setting the Record Straight											
Sandell Claim	Fact										
Ethan Allen is falling behind its competitors in the use of its website for ecommerce	•	80% of the Company's furniture products are custom made to order and require a more hands-on approach to client interaction									
opportunities	•	90% of all clients access product and Company information online, before coming into a Design Center									
	•	70% of our demographic base lives within driving distance of our over 200 North American Design Centers									
	·	Our Web strategy is designed to complement the personal service of our interior designers and generate online sales									
	·	Online transactions are up 30% and conversion rates are up 22% in fiscal 2015									
Special dividends are not in the interest of stockholders, and the Company should do a share	•	Since going public, Ethan Allen has paid \$348.4 million to stockholders through special and regular dividends									
repurchase	•	Ethan Allen has repurchased \$549.2 million of shares or about 40% of the Company since going public									
	·	The Company expects to continue to pay regular and special dividends and effect share repurchases.									

67

Sandell

Sandell has not brought value to others with its real estate strategies. Ethan Allen questions whether the Sandell managers are appropriate long-term stewards for stockholders. Bob Evans and Brookdale Senior Living stock performance has dropped significantly since Sandell announced their holdings and later becoming part of their boards.

Sandell is not providing value to their targeted companies and has no track record of benefiting the long-term interests of Ethan Allen stockholders.



6

Sandell

Ethan Allen Is Long Term, Sandell is Short Term.

Sandell reports annual holdings turnover excess of 100%.1

1. Source Thomson One

liam of (x(3000)	ReportingDate							ReportingDate 🚬					
Holding	3/33/2064	\$/30/2014	9/30/3054	12/31/0014	3/91/2005	6/30/2015	Holding	3/31/2014	6/30/2014	9/30/2054	12/31/2014	3/31/2015	6/30/
AARONS INC	\$23,348	\$21,842					HOSPIEA					525,890	527
ACCEURYS INC	\$11,368						HUDSON OTT FRANCORP INC	\$10,171	\$3,509	\$3,611	\$3,291		
ACOIN INC						529,422	HUMANA INC	page 1	Pageers		100-10		516
ALLERGAN INC			\$23,972	\$18,330			INTERNATIONAL PAPER CD					516,370	
ALLY FINUINC		\$2,412	\$3,202				IEON MIN INC	\$11,685	\$7,866			10000	
ALTERA CORP						\$11,756	EMARES TR	p.1.,080	11,000		566,987	\$99,407	547
AMERICAN ARLS GROUP INC		\$2,630		\$534			JOS UNIPASE CORP			548,161			
American Eagle Energy Corp			56,972	5829	5268		KAPSTONE PAPER AND PACKAGING			240,101	200,300	521,879	
AMERICAN REALTY CAPITAL PROPERTIES INC	\$758	5141				\$16,344						24.1,817	- 51
MN INC						\$14,467	Kythera Elopharmaceuticals					64×448	
APACHE CORP.			\$901	\$602			64 QUINTA HOLDINGS INC		-			\$80,912	51
ARLINA NETWORKS					\$29,294		MENS WEARHOUSE INC	\$23,843					
ASHFORD HOSPITALITY PRIME INC	\$15,799	513,241	\$10.540	\$11,875	\$11,579		MERITORINC	\$41,073	\$65,640	\$43,938	\$50,901	\$21,024	
ASHLAND INC NEW	\$10.067	\$28,836	\$12,821	518,458	\$21,388		NOTORSAR PARTS OF AMERICA					\$15,738	- 51
ALIQUEM PHARMACIUTICALS INC.	2110/111	100,000	210,011	522,843	110.101		MMERS INDS INC	\$8,459					
AVANIR PHARMACEUTICALS INC			\$1,871	\$14,662			M/GAN NV						- 53
MANING CONTRACTORS	\$54,722		24,874	114,004			NATIONAL DRWEIL VARIO INC	\$400	\$406				
WRRTPLASTCS (ROUP INC	\$24,122						CHL STS INTE INC	\$36,196	\$20,856				
KOCKH& RINC	244,112	\$32,006	527,389	528,747			CM GROUP INC						- 53
IDD EV ANS FAMILY INC	\$81,347		\$91,271	\$114,043	598,990	\$1.08.972	CMINICARE INC						
ROADCOM COMP - CLA	381,147	780,433	201,211	3114,083	200,000	\$29,623	PARTNERREITD						- 5
ROCKOALE SENIOR LIVING INC			514,240	582,654	\$95,757	\$87,997	PHARMACYCLICS INC					\$23,016	
ATAMARAN CORP			314,240	284,624	382,137	\$16.577	PROTECTIVE LIFE CORP.			\$3,991	\$19,641		
HENERE ENERGYPARTNERS LP					414404		GIP RESOURCES INC	\$34,582	\$25,790	\$25,548	\$17,440	\$15,648	5
DRENDRE ENERGY PARTNERS OF					\$28,938	\$16,300 \$27,867	REMY INTERNATIONAL INC					\$20,929	
					\$38,446		RO ALTO MINING LTD					\$8,556	
DTY NATIONAL CORP.					\$726	\$782	RIVERIED TECHNOLOGY INC			\$6,534	\$32,370		
	\$16	\$30					SAFEWAY INC	\$1,101					
COMPUTER SCIENCES CORP						\$29,735	SCHLUMBERGERLTD	53,538	\$4,137				
	\$88,342	\$82,060					SLARS HIDGS CORP.	\$11,964	Pagest				
CONCURTED INDUDIDES INC			\$19,987				SEMEGROUP CORP	2012/04		\$\$7,125	\$10,403		
COVISINT CORP		95,452	\$341	\$2,938			SHEEPEC			\$34,366	305400		
SUBJET PHARMACEUTICALS INC			\$5,891	529,189									·
DUMULUS MIDIA INC-OLA			\$16,157	\$22,806	\$9,686	\$6,818	SIGMA ALDRICH CORP			\$25,798	\$22,719	\$23,367	5
NALERTRACK TECHNOLOGIES INC						\$13,261	SAVER BAY FETYTE CORP			\$2,263			
DELEK USHDIDINGS INC						\$18,385	SPDR Trust Series 1	\$86,875	569,989	\$20,455		\$503,215	- 53
DIRECTV		51,879	547,638	\$47,297	547,248		SUNCORE EVERO/ PARTNERS UP					\$101	
DOMITAR CORP					520,799	\$5,510	SUNERION INC		\$37,275			\$34,595	- 5
DRESSER-RAND GROUP INC			\$18,806	\$25,810	\$19,331	\$1.75	SUPERVALUINC			\$29,200			
INDROY TRANSFOR EQUITYUP						\$96	TAUSMAN EVERSY INC			\$4,137	\$20,358		
EQUINICEINC	\$42,820	\$12,296					TRECD SOFTWARE INC			\$19,967			
ETHAN ALLEN INTERIORS					\$14,344	\$22,253	TIMICEN STEEL CORP.	\$17,835		\$17,000	\$18,642		
FAMILY DOLLAR STORES			\$48,283	518,183	\$54,196	\$5,288	TMET THET					\$13,299	- 51
FIDEUTY NATIONAL FINANCIAL	\$21,984						TRANSCANADA CORP			\$36,749			
FUSION-ID INC		\$8,332					TRAVELPORT WORLDWIDE LTD			\$823		\$18,454	- 51
GENERALMIRS CO	\$25,967	\$25,505	\$12,488	\$208,663			TRW AUTOMOTIVE HOLDINGS CORP.			\$23,109	\$26,549	\$27,516	
SOLAR UNS LTD BERAUDA			\$24,062	\$15,906			TWITELECOMING			\$33,806			
MUUSURION CO	\$1,343	\$1,450					VISTEON CORP	\$49,030	\$47,000	\$34,096	\$50,670		
ICC INSURANCE HOLDINGS INC						\$13,873	WINDSTIRLAM CORP.						53
ERTZ GLOBAL HOLDINGSINC	\$23,325	\$31,052					VAHOD INC			\$7,223	532,866	538,578	
HOLDGIC INC	\$27,298	\$26,334	\$17,841				WC WORLDWIDE INC		\$9M				- 1
DIPRA					\$25,890	522,781	Grand Total	\$741,429			\$1,105,288	** *** ***	64.00

Source - SEC 13-f filings; Sandell Asset Management Corp, Sandell Investment Services, LLC

ETHAN ALLEN

Ethan Allen Stockholder Presentation - Executive Summary

Iconic Brand Since 1932 with unparalleled brand recognition for quality, value, and service.

Constant Reinvention to stay relevant and stay in business.

<u>World's Leading Interior Design Company</u> with 300 Design Centers - 200 in North America – 50% new or relocated in the last ten years. 1,500 entrepreneurial in-house interior designers in North America, 50% new since 2011, bringing with them entrepreneurial backgrounds and professional interior design experience.

Customization A Major Competitive Advantage with 80% of furniture products custom made in North American workshops after receipt of orders. Positive impact on cash flow, and reduced returns.

<u>Combining Technology And Personal Service</u> with our website as a key marketing and branding medium. About 90% of our clients visit our website prior to visiting our Design Centers, and about 70% live within easy driving distance to our 200 Design Centers in North America. We have a continued focus on increasing our ecommerce sales. For fiscal 2015, online transactions were up 30% and conversion rate was up 22%.

North American Manufacturing is Repositioned To Service \$1 Billion In Sales. Consolidated from 30 to 6 manufacturing facilities in the U.S. and built two new plants in the past 6 years in Mexico and Honduras. Started construction of new 300,000 sq. ft. upholstery manufacturing plant.

Strong October Written Orders – Increase of 33.9% reflecting receipt of Phase 3 product offerings and accelerated marketing message. North American interior design network in position to write over \$1 billion in sales with major opportunity to increase further.

Strong Operating Performance Part Of Our History; in last quarter, last fiscal year, last 5 years, and prior periods.

Major Repositioning Of Product Offerings Completed With Phase 3 received by Design Centers in September and October with great receptivity.

Strong Corporate Governance with an experienced and engaged board. 83% of independent directors are new in the past five years. For 2014 Annual Meeting, the board received 93% of "FOR" voting support. CEO is largest stockholder and interests are fully engaged with stockholders. CEO voluntarily reduced his compensation \$533,000, \$622,656, and \$525,204 for fiscal years 2013, 2014 and 2015, respectively. New employment agreement for CEO places 70% of compensation on Company's future performance. The Company received 95% vote supporting "Say on Pay" at 2014 Annual Meeting.

Sandell Is Focused On Short-Term "Financial Engineering" with a nominee slate that has little or no experience in many key areas critical to Ethan Allen's business and has no defined path to implement its ideas.

70

Disclaimers (Non-GAAP, Forward Looking, Safe Harbor)

This presentation refers to certain non-GAAP information, which excludes the effects of restructuring, impairment, transition costs, and certain other items recorded during the periods presented. Reconciliations of this non-GAAP information to the most directly comparable GAAP measure are available in the addendum of this presentation and on our website, ethanallen.com.

This presentation and related discussions should be read in conjunction with the Company's Annual Report on Form 10-K for the year ended June 30, 2015 (the "2015 Form 10-K") and other reports filed with the Securities and Exchange Commission. This press release and related discussions contain forward-looking statements made pursuant to the safe harbor provisions of the Private Securities Litigation Reform Act of 1995. Such forward-looking statements include statements about such matters as: our capital structure; future or targeted operational and financial performance; liquidity, capital and debt levels; strategic plans; transformation initiatives; the pending proxy contest, the impacts thereof and other possible changes in the composition of the Company's board of directors; stock repurchase and dividend plans; our intent to secure debt or other forms of financing; demand for our products; our position in markets we serve; and regional and global economic and industry market conditions and changes therein. Such forward-looking statements reflect management's current expectations concerning future events and results of the Company, and are subject to various assumptions, risks and uncertainties including specifically, and without limitation, those set forth in Part I, Item 1A "Risk Factors" of the 2015 Form 10-K. Accordingly, actual future events or results could differ materially from those contemplated by the forward-looking statements. The Company assumes no obligation to update or provide revision to any forward-looking statement at any time for any reason.

Important Additional Information

The Company and its directors and executive officers may be deemed to be participants in the solicitation of proxies from the Company's stockholders in respect of the 2015 annual meeting. Ethan Allen has filed with the U.S. Securities and Exchange Commission a definitive proxy statement and an accompanying white proxy card in connection with the 2015 annual meeting (the "2015 proxy materials"). The 2015 proxy materials contain important information about the Company, its directors and executive officers, the 2015 annual meeting and related matters. Stockholders are strongly urged to read the 2015 proxy materials, any amendments and supplements thereto, and the accompanying white proxy card carefully. Stockholders will be able to obtain free copies of the 2015 proxy materials and other documents filed with the SEC by the Company through the web site maintained by the SEC at www.sec.gov and on the company's web site at http://www.ethanallen.com/en_us/investor-relations1.html. Information regarding the identity of potential participants, and their direct or indirect interests, by security holdings or otherwise, are set forth in the 2015 proxy materials.

71

Non-GAAP reconciliation

	2015	2014	1	2013	2012	2011	2010		2006
Operating income Special items	\$ 65.9 4.6	\$ 69.6	\$	60.4 8.4	\$ 49.7 2.1	\$ 31.9 1.8	\$ (11.7) 13.1	\$	142.7 4.2
Adjusted Operating income	\$ 70.5		\$	68.8	\$ 51.8	\$ 33.7	\$	\$	146.9
Operating Margin Special items	8.7% 0.6%	9.3% 0.6%		8.3% 1.1%	6.8% 0.3%	4.7% 0.3%	-2.0% 2.2%		13.4% 0.4%
Adjusted Operating Margin	9.3%	9.9%		9.4%	7.1%	5.0%	0.2%		13.8%
EPS	\$ 1.27		-	1.11	1.71	1.01	\$ (1.53)	\$	2.51
Special items Adjusted EPS	\$ 0.14 1.41	(0.02) \$ 1.45		0.20 1.31	(0.77) 0.94	(0.43) 0.58	\$ 1.38 (0.15)	\$	0.08 2.59
Net income	\$ 37.1	\$ 42.9	Ś	32.5	\$ 49.7	\$ 29.3	\$ (44.3)	Ś	85.7
Interest expense, net Income tax expense	5.5 19.5	7.0 19.5		8.2 17.7	8.5 (8.5)	10.1 (2.9)	10.9 25.5		9.1 52.4
Depreciation and amortization EBITDA Special items	 19.1 81.3 8.2	17.9 87.3 4.7		18.0 76.4 10.3	 18.6 68.3 2.1	 20.8 57.3 0.3	 29.4 21.5 5.5		21.6 168.8 4.2
Adjusted EBDITA	\$	\$ 92.0	\$	86.7	\$ 70.4	\$ 57.6	\$	\$	173.0

Return on Equity = current fiscal year net income / average of current and prior fiscal year-end shareholders' equity Return on Assets = (current fiscal year net income less after tax interest expense) / average of current and prior fiscal year-end total assets Return on Invested Capital = (current fiscal year net income less after-tax interest expense) / average of current and prior fiscal year-end totals of debt plus equity.

Special items consist of restructuring, transition charges and certain other items.

72